
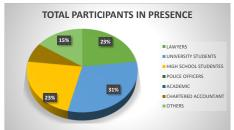

LESSON 19 - 12/04/2023

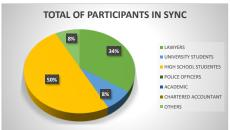




TOTAL	13
TOTAL PARTICIPANTS IN P	DECENCE
LAWYERS	RESENCE 3
UNIVERSITY STUDENTS	4
HIGH SCHOOL STUDENTES	3
POLICE OFFICERS	0
ACADEMIC	0
CHARTERED ACCOUNTANT	1
OTHERS	2





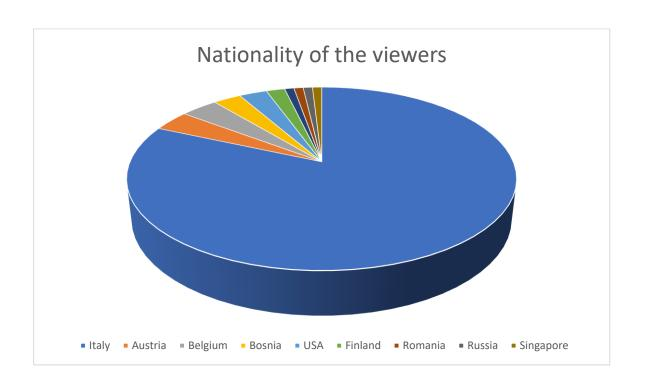


TOTAL	168
TOTAL PARTICIPANTS A	SYNC
LAWYERS	0
UNIVERSITY STUDENTS	19
HIGH SCHOOL STUDENTES	64
POLICE OFFICERS	33
ACADEMIC	3
CHARTERED ACCOUNTANT	2
OTHERS	47



12 April – Website

Paese	Acquisizione		
raese	Utenti 🔱	Nuovi utenti	Sessioni
	110 % del totale: 100,00% (110)	61 % del totale: 100,00% (61)	119 % del totale: 100,00% (119)
1. Italy	89 (80,91%)	44 (72,13%)	97 (81,51%)
2. Austria	4 (3,64%)	4 (6,56%)	4 (3,36%)
3. Belgium	4 (3,64%)	3 (4,92%)	5 (4,20%)
4. Sosnia & Herzegovina	3 (2,73%)	3 (4,92%)	3 (2,52%)
5. United States	3 (2,73%)	2 (3,28%)	3 (2,52%)
6. He Finland	2 (1,82%)	2 (3,28%)	2 (1,68%)
7. Luxembourg	(0,91%)	(0,00%)	1 (0,84%)
8. Romania	(0,91%)	1 (1,64%)	1 (0,84%)
9. Russia	(0,91%)	(0,00%)	1 (0,84%)
10. Singapore	1 (0,91%)	1 (1,64%)	1 (0,84%)



12 April – Social Networks

INSTAGRAM		
Reach accounts	Interactions	Total followers
226 (+62,5%)	21 (+133%)	268 (+0,7%)

	TWITTER	
Impressions	Profile visitors	Engagements
26	0	1

LINKEDIN	
Visualizations	Impressions
119	97